AXIAL BATHROOM FANS

EDM-80 N / EDM-80 L Series



Range of axial extractors with airflow rates of 80 m³/h, for connection to 100 mm

All the fans are manufactured from injection moulded plastic, fitted single phase 230V-50Hz, class B motor equipped with overload thermal protection. The "Z" versions incorporate long life motors fitted with ball bearings. All the fans are class II insulation, IP44 rated and suitable to operate with air temperature up to 40°C.

diameter circular ducting.



EDM-80 N





Installation EDM-80 L Models EDM-80 L designed to substitute the ventilation rectangular grille.

EDM-80 L



MODEL FEATURES

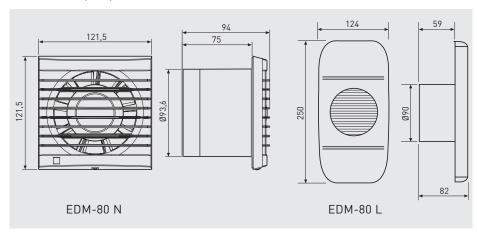
	N	NZ	NT	NTZ	L	LR
DISCHARGE GUIDE VANE	•	•	•	•		
FIXED 8 MIN PERIOD RUN-ON-TIMER			•	•		
ADJUSTABLE PERIOD RUN-ON-TIMER						•
DESIGN TO SUBSTITUTE THE VENTILATION RECTANGULAR GRILLE					•	•
BALL BEARINGS GREASED FOR LIFE		•		•		

TECHNICAL CHARACTERISTICS

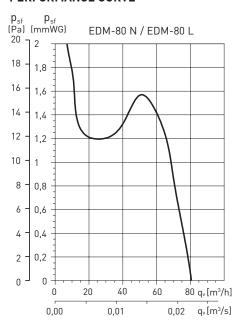
Model	Speed (rpm)	Max. abs. power at free discharge (W)	Voltage (V) 50 Hz	Sound pressure level* (dB(A))	Maximum airflow (m³/h)	IP	Ø duct (mm)	Weight (kg)
EDM-80 N	2350	9	230	33	80	Class II / IP44	100	0,4
EDM-80 L	2300	13	230	33	80	Class II / IP44	100	0,4

^{*} Sound pressure level measured at 1,5 m at free air conditions.

DIMENSIONS (mm)



PERFORMANCE CURVE



ACCESSORIES



GSA-M0 100 Flexible aluminium ducting.



GRA-75 Aluminium exterior grille.



FIXED SHUTTER AND TELESCOPIC DUCT [200 to 420 mm].



CX-80/125Worm drive ducting clip.



PER-100W Back draft shutter.



CAR-100 CM-130 Back draft shutters.

167

EDM-100 Series





EDM-100 C



EDM-100 CH



EDM-100 VM



EDM-100 12V

Range of axial extractors with airflow rates of 100 m³/h, for connection to 100 mm diameter circular ducting. All the fans are manufactured from injection moulded plastic, fitted with

neon light indicator (1) and single single phase 230V-50Hz, class B motor equipped with overload thermal protection.

The "Z" versions incorporate long life motors fitted with ball bearings. All the fans are class II insulation (2), IP44 rated (3) and suitable to operate with air temperature up to 40°C.

(1) Except "S" Basic model

(2) H versions: IP30

(3) 12V Versions: IP57, class III insulation



Back draft shutter

To prevent air entry and limit heat leakage when the extractor is not operating. It opens due to the pressure of the air.



Window kit Models V incorporate all accessories to mount within the glass.

Bathroom and toilet extract fans EDM

EDM-100 Series



MODEL FEATURES

	S	SZ	Т	TZ	R	RZ	HZ	С	CZ	СТ	CTZ	CR	CRZ	ECZ	CHZ	VM	VMZ	12V	12VC
NEON PILOT LIGHT			•	•	•	•	•	•	•	•	•	•	•	•	•	•	•		•
FIXED PERIOD RUN-ON-TIMER			•	•						•	•								
ADJUSTABLE PERIOD RUN-ON-TIMER					•	•						•	•	•				*	*
AUTOMATIC SHUTTER								•	•	•	•	•	•	•	•	•	•		•
PHOTOELECTRIC CELL														•					
ADJUSTABLE HUMIDISTAT							•								•				
ON/OFF PULL CORD SWITCH							•								•	•	•		
ADAPTATION FOR GLASS																•	•		
EXTERNAL FIXED SHUTTER																•	•		
EXTRA LOW SAFETY VOLTAGE																		•	•
MOTOR WITH BALL BEARINGS		•		•		•	•		•		•		•	•	•		•		

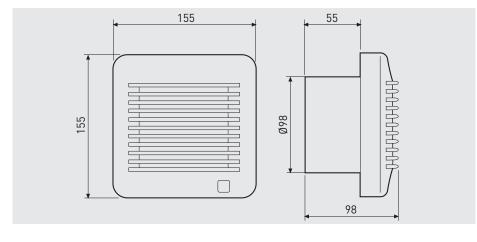
^{*} Adjustable Run-On-Timer between 1 and 30 using CT-12/14 T transformer.

TECHNICAL CHARACTERISTICS

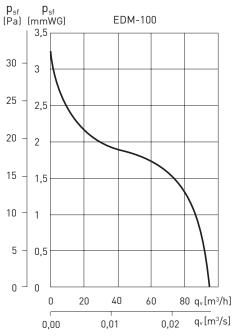
Model	Speed (rpm)	Absorbed power at free discharge (W)	Voltage (V) 50 Hz	Sound pressure level* (dB(A))	Airflow at free discharge (m³/h)	IP	Ø duct (mm)	Weight (kg)
EDM-100	2450	13***	230	40	95	Class II /IP44**	100	0,48
EDM-100S 12V	2100	7	12	37	85	Class III / IP57	100	0,48
EDM-100C 12V	2100	11	12	37	85	Class III / IP57	100	0,48

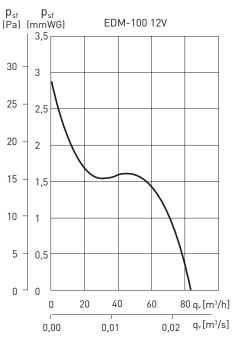
^{*} Sound pressure level measured at 1,5 m at free air conditions. ** H versions: IP30. *** C versions: 17W.

DIMENSIONS (mm)



PERFORMANCE CURVES





169

Serie EDM-100 Models with special functions



EDM-100 Models low voltage



PROTECTION

Model SELV (Safety Extra Low Voltage). Specially designed to operate within the shower or bath volume with total safety. They are rated 12V, Class III and IP57.

EDM-100 12V must be wired to a safety isolating transformer CT-12/14 which must be located out of the reach of the water spray or person using a bath or shower. The transformer is IP21, class II insulation and protected by fuse. Also available, Transformer CT12/14 R, supplied with adjustable run-on-timer between 1 to 30 minutes.

KITS EDM-100 12V + CT

Kit integrated by an extractor EDM-100 12V and a safety isolating transformer CT.

Versions:

KIT EDM-100 S 12V + CT-12/14 KIT EDM-100 S 12V + CT-12/14 R KIT EDM-100 C 12V + CT-12/14 KIT EDM-100 C 12V + CT-12/14 R

ACCESSORIES



GSA-M0 100 Flexible aluminium ducting.



CX-80/125 Worm drive ducting clip.



GRA-75 Aluminium exterior grille.



PER-100W Back draft shutter.



FIXED SHUTTER **AND TELESCOPIC** DUCT (200 to 420 mm).



CAR-100 CM-130 Back draft shutters.

AXIAL BATHROOM FANS

EDM-200 Series





Range of axial extractors with airflow rates of 180 m³/h, for connection to 120 mm diameter circular ducting.

All the fans are manufactured from injection moulded plastic, fitted with neon light indicator and single single phase 230V-50Hz, class B motor equipped with overload thermal protection. The "Z" versions incorporate long life motors fitted with ball bearings. All the fans are class II insulation, IP44 rated (1) and suitable to operate with air temperature up to 40°C.

EDM-200 C



Models C fitted with back draft shutter



EDM-200 CH

EDM-200 Series



MODEL FEATURES

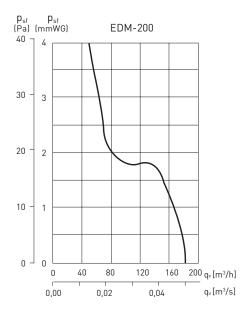
	S	SZ	С	CZ	CR	СН	CHZ
NEON PILOT LIGHT	•	•	•	•	•	•	•
FIXED PERIOD RUN-ON-TIMER							
ADJUSTABLE PERIOD RUN-ON-TIMER					•		
AUTOMATIC SHUTTER			•	•	•	•	•
ADJUSTABLE HUMIDISTAT						•	•
ON/OFF PULL CORD SWITCH						•	•
MOTOR WITH BALL BEARINGS		•		•			•

TECHNICAL CHARACTERISTICS

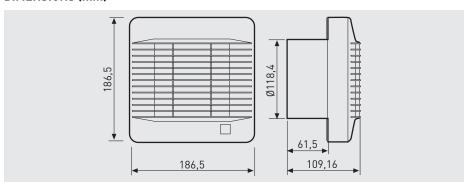
М	lodel	Speed (rpm)	Absorbed power at free discharge (W)	Voltage (V) 50 Hz	Sound pressure level* (dB(A))	Airflow at free discharge (m³/h)	IP	Ø duct (mm)	Weight (kg)
E	DM-200	2500	25	230	42	180	Class II / IP44	120	0,9

 $[\]boldsymbol{*}$ Sound pressure level measured at 1,5 m at free air conditions.

PERFORMANCE CURVE



DIMENSIONS (mm)



ACCESSORIES



GSA-M0 125 Flexible aluminium ducting.



GRA-100 Aluminium exterior grille.



CAR-100 CM-130 Back draft shutter.



CX-125/215Worm drive ducting clip.



PER-125WBack draft shutter.



WINDOW KIT 200 Accessory to allow EDM-200 in a window.